

208-600 Volt

GM50-03 60 Hz / 1800 RPM

50 kWe Standby

Ratings

| | 240 V | 208V | 240 V | 480V | 600V |
|-----------------|-----------------|--------------|---------------|--------------|--------------|
| Phase | 1 | 3 | 3 | 3 | 3 |
| PF | 1.0 | 0.8 | 0.8 | 0.8 | 0.8 |
| Hz | 60 | 60 | 60 | 60 | 60 |
| Generator Model | 361CSL1602 | 361CSL1601 | 361CSL1601 | 361CSL1601 | 361PSL1633 |
| Connection | 12 LEAD ZIG-ZAG | 12 LEAD WYE | 12 LEAD DELTA | 12 LEAD WYE | 4 LEAD WYE |
| Standby | | | | | |
| kWe Nat (LP) | 50 (50) | 50 (50) | 50 (50) | 50 (50) | 50 (50) |
| AMPS Nat (LP) | 208 (208) | 174 (174) | 151 (151) | 75 (75) | 60 (60) |
| Temp Rise | 105°C / 40°C | 105°C / 40°C | 105°C / 40°C | 105°C / 40°C | 105°C / 40°C |

Standard Equipment

Engine

- ► Radiator Cooled Unit Mounted (50°C)
- ▶ Blower Fan & Fan Drive
- ▶ Starter & Alternator
- ▶ Oil Pump & Filter
- ▶ Oil Drain Extension w/Valve
- ▶ Governor Electronic Isochronous
- ▶ 12V Battery System & Cables
- ▶ Air Cleaner (Dry Single Stage)
- ► Flexible Fuel Connector
- ► EPA Certified

Listing Certifications

- ▶ UL 2200 Listed
- ▶ cUL Listed
- ► CSA Certified
- ▶ Seismic Certified to IBC 2012

Generator

- ▶ Brushless Single Bearing
- ► Automatic Voltage Regulator
- ▶ ± 1% Voltage Regulation
- ▶ 4 Pole, Rotating Field
- ▶ 105°C Standby Temperature Rise
- ▶ 100% of Rated Load One Step
- ▶ 5% Maximum Harmonic Content
- NEMA MG 1, IEEE and ANSI Standards Compliance for Temperature Rise

Additional

- ▶ Microprocessor Based Digital Control
- ▶ Interface Connection Box
- ▶ Control Panel Mounted in NEMA 12 Enclosure
- ▶ Base Formed Steel
- ▶ Main Line Circuit Breaker Mounted & Wired
- ▶ Critical Grade Silencer Mounted
- ► Battery Charger 12V 6 Amp
- ► Jacket Water Heater -20°F 1500W 120V w/Isolation Valves
- ▶ Vibration Isolation Mounts
- ► Radiator Duct Flange (OPU Only)
- ▶ Single Source Supplier
- ▶ 2YR / 2000HR Standby Warranty
- ▶ Standard Colors White / Tan / Gray

GM50-03 1 of 4

50 kWe



Application Data

| Engine | | | |
|-----------------------|----------------|--------------------------------------|---------------------------|
| Manufacturer: | General Motors | Displacement - Cu. In. (lit): | 350 (5.70) |
| Model: | GM 5.7L EPA | Bore - in. (cm) x Stroke - in. (cm): | 4.00 (10.2) x 3.50 (8.80) |
| Type: | 4-Cycle | Compression Ratio: | 9.40:1 |
| Aspiration: | Natural | Rated RPM: | 1800 |
| Cylinder Arrangement: | 8 Cylinder Vee | Max HP Stby (kWm): | 113 (78.1) |

| Exhaust System | Standby |
|---|--|
| · | |
| Gas Temp. (Stack): °F (°C) | 1,350 (732) |
| Gas Volume at Stack Temp: CFM (m³/min) | 553 (15.7) |
| Maximum Allowable Exhaust Restriction: in. H ₂ O (kPa) | 40.8 (10.2) |
| Cooling System | |
| Ambient Capacity of Radiator: °F (°C) | 122 (50.0) |
| Maximum Allowable Static Pressure on Rad. Exhaust: in. H ₂ O (kPa) | 0.50 (0.12) |
| Water Pump Flow Rate: GPM (lit/min) | 36.6 (139) |
| Heat Rejection to Coolant: BTUM (kW) | 3,120 (54.6) |
| Heat Rejection to CAC: BTUM (kW) | N/A |
| Heat Radiated to Ambient: BTUM (kW) | 854 (14.9) |
| Air Requirements | |
| Aspirating: CFM (m³/min) | 173 (4.90) |
| Air Flow Required for Rad. Cooled Unit: CFM (m³/min) | 7,400 (209) |
| Air Flow Required for Heat Exchanger/Rem. Rad. CFM (m³/min) | Consult Factory For Remote Cooled Applications |
| Fuel Consumption | Natural Gas LP |
| At 100% of Power Rating: ft3/hr (m3/hr) | 734 (20.8) 308 (8.72) |
| At 75% of Power Rating: ft3/hr (m3/hr) | 614 (17.4) 250 (7.08) |
| At 50% of Power Rating: ft3/hr (m3/hr) | 482 (13.6) 195 (5.51) |
| Fuel Inlet Size: NPT | 1.00" |
| Fuel Pressure Required: in. H20 (kPa) | 7.00 - 11.0 (1.75 - 2.75) |
| Fluids Capacity | |
| Total Oil System: gal (lit) | 1.25 (4.73) |
| Engine Jacket Water Capacity: gal (lit) | 2.03 (7.68) |
| System Coolant Capacity: gal (lit) | 6.00 (22.7) |
| | |

GM50-03 2 of 4

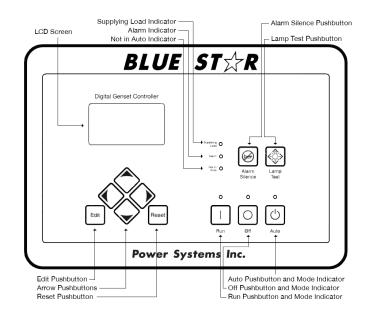
50 kWe



DGC-2020 Control Panel

Standard Features

- ▶ Digital Metering
- ▶ Engine Parameters
- ▶ Generator Protection Functions
- ▶ Engine Protection
- ▶ CAN Bus ECU Communications
- ▶ Windows-Based Software
- ▶ Multilingual Capability
- ▶ Remote Communications to RDP-110 Remote Annunciator
- ▶ 16 Programmable Contact Inputs
- ▶ Up to 15 Contact Outputs (7 standard)
- ▶ UL Recognized, CSA Certified, CE Approved
- ▶ Event Recording
- ▶ IP 54 Front Panel Rating with Integrated Gasket
- ▶ NFPA 110 Level 1 Compatible

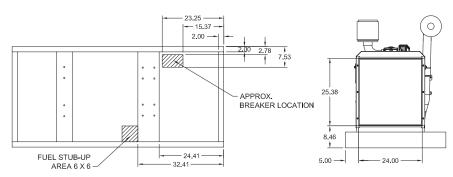


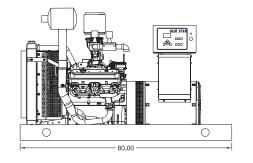
Weights / Dimensions / Sound Data

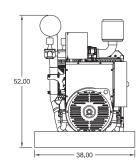
| | LxWxH | Weight lbs |
|---------|------------------|------------|
| OPU | 80 x 38 x 52 in | 1,675 |
| Level 1 | 90 x 38 x 60 in | 2,150 |
| Level 2 | 90 x 38 x 60 in | 2,175 |
| Level 3 | 120 x 38 x 60 in | 2,325 |

Please allow 6-12 inches for height of exhaust stack.

| | No Load | Full Load |
|---------|---------|-----------|
| OPU | 76 dBA | 79 dBA |
| Level 1 | 71 dBA | 73 dBA |
| Level 2 | 66 dBA | 68 dBA |
| Level 3 | 63 dBA | 64 dBA |







Drawings based on standard open power 480 volt standby generator. Lengths may vary with other voltages. Subject to change without notice. Sound data as measured at 23 feet (7 meters) in accordance with ISO 8528-10 at standby rating.

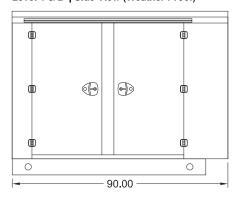
GM50-03 3 of 4

50 kWe

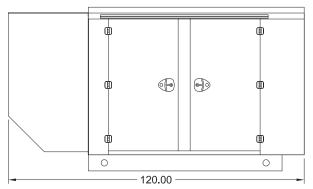


Enclosures

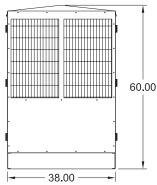
Level 1 & 2 | Side View (Weather Proof)



Level 3 | Side View (Sound Attenuated)



Level 1, 2 & 3 | Intake View



All enclosures are 150 MPH Wind Rated. Level 2 & 3 enclosures include sound attenuation foam. Level 3 enclosure includes frontal sound & exhaust hood.

*Enclosure height does not include exhaust stack.

All specification sheet dimensions are represented in inches. Materials and specifications subject to change without notice.



American Made

Blue Star Power Systems, Inc.

52146 Ember Road Lake Crystal, Minnesota 56055 Phone + 1 507 726 2508 bluestarps.com quote.bluestarps.com

sales@bluestarps.com

GM50-03

Distributed By:

4 of 4