

Diesel Product Line

TD450-01 / TD450-01P

450 kWe / 415 kWe

Ratings

	208V	240V	480V	600V	
Phase	3	3	3	3	
PF	0.8	0.8	0.8	0.8	
Hz	60	60	60	60	
Generator Model	572RSL4027	572RSL4027	572RSL4025	572RSS4270	
Connection	12 LEAD WYE	12 LEAD DELTA	12 LEAD WYE	4 LEAD WYE	
Standby					
kWe	450	450	450	450	
AMPS	1563	1355	677	542	
Temp Rise	130°C / 27°C	130°C / 27°C	130°C / 27°C	130°C / 27°C	
Prime [Only Available For Mobile Applications]					
kWe	415	415	415	415	
AMPS	1442	1249	625	500	
Temp Rise	105°C / 40°C	105°C / 40°C	105°C / 40°C	105°C / 40°C	

Standard Equipment

Engine

- ▶ Radiator Cooled Unit Mounted (50°C)
- Blower Fan & Fan Drive
- ► Starter & Alternator
- Oil Pump & Filter
- Oil Drain Extension w/Valve
- Governor Electronic Isochronous
- 24V Battery System & Cables
- Air Cleaner (Dry Single Stage)
- Flexible Fuel Connector
- ► EPA Certified Tier 3

Listing Certifications

- ► UL 2200 Listed
- ► cUL Listed
- CSA Certified
- Seismic Certified to IBC 2012

Generator

- Brushless Single Bearing
- ► Automatic Voltage Regulator
- ▶ ± .25% Voltage Regulation
- ► 4 Pole, Rotating Field
- ▶ 130°C Standby Temperature Rise
- ▶ 105°C Prime Temperature Rise
- ▶ 100% of Rated Load One Step
- ► 5% Maximum Harmonic Content
- NEMA MG 1, IEEE and ANSI Standards Compliance for Temperature Rise

Additional

- ► Microprocessor Based Digital Control
- ► Interface Connection Box
- ► Control Panel Mounted in NEMA 12 Enclosure
- ▶ Base Formed Steel
- Main Line Circuit Breaker Mounted & Wired
- Critical Grade Silencer Mounted
- Battery Charger 24V 5 Amp
- Jacket Water Heater -20°F 5000W 240V w/lsolation Valves
- Vibration Isolation Mounts
- Radiator Duct Flange (OPU Only)
- ▶ Single Source Supplier
- > 2YR / 2000HR Standby Warranty
- ▶ 1YR / 1500HR Prime Warranty
- Standard Colors White / Tan / Gray

208-600 Volt

60 Hz / 1800 RPM

Standby / Prime

450 kWe / 415 kWe

BLUE ST R Power Systems Inc.

Application Data

Engine			
Manufacturer:	MTU	Displacement - Cu. In. (lit):	1068 (17.5)
Model Standby (Prime):	10V1600G70S (10V1600G10S)	Bore - in. (cm) x Stroke - in. (cm):	4.80 (12.2) x 5.91 (15.0)
Туре:	4-Cycle	Compression Ratio:	17.5:1
Aspiration:	Turbo Charged, CAC	Rated RPM:	1800
Cylinder Arrangement:	10 Cylinder Vee	Max HP Stby (kWm):	685 (511)

Exhaust System	Standby	Prime
Gas Temp. (Stack): °F (°C)	862 (461)	837 (447)
Gas Volume at Stack Temp: CFM (m³/min)	3,623 (103)	3,350 (94.8)
Maximum Allowable Exhaust Restriction: in. H2O (kPa)	60.2 (15.0)	60.2 (15.0)
Cooling System		
Ambient Capacity of Radiator: °F (°C)	122 (50.0)	122 (50.0)
Maximum Allowable Static Pressure on Rad. Exhaust: in. H2O (kPa)	0.50 (0.12)	0.50 (0.12)
Water Pump Flow Rate: GPM (lit/min)	123 (466)	123 (466)
Heat Rejection to Coolant: BTUM (kW)	13,364 (234)	12,857 (225)
Heat Rejection to CAC: BTUM (kW)	6,710 (117)	6,571 (115)
Heat Radiated to Ambient: BTUM (kW)	3,970 (69.5)	3,661 (64.1)
Air Requirements		
Aspirating: CFM (m³/min)	1,527 (43.2)	1,336 (37.8)
Air Flow Required for Rad. Cooled Unit: CFM (m³/min)	22,672 (642)	22,672 (642)
Air Flow Required for Heat Exchanger/Rem. Rad. CFM (m³/min)	Consult Factory For Remote	e Cooled Applications
Fuel Consumption		
At 100% of Power Rating: gal/hr (lit/hr)	33.5 (127)	30.5 (115)
At 75% of Power Rating: gal/hr (lit/hr)	25.7 (97.3)	23.4 (88.6)
At 50% of Power Rating: gal/hr (lit/hr)	19.2 (72.7)	17.5 (66.2)
Fluids Capacity		
Total Oil System: gal (lit)	16.0 (60.6)	16.0 (60.6)
Engine Jacket Water Capacity: gal (lit)	15.9 (60.2)	15.9 (60.2)
System Coolant Capacity: gal (lit)	26.2 (99.2)	26.2 (99.2)

Deration Factors

Rated power available at ambient temperatures to 50°C. Derate 3% per 1,640 ft (500 m) above 3,280 ft (1,000 m).

Consult factory for site conditions above these parameters.

Diesel Product Line

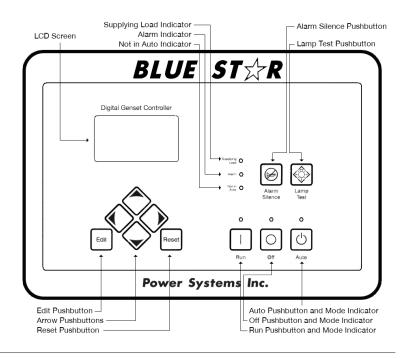
450 kWe / 415 kWe

BLUE ST R Power Systems Inc.

DGC-2020 Control Panel

Standard Features

- Digital Metering
- ▶ Engine Parameters
- ► Generator Protection Functions
- ► Engine Protection
- ► CAN Bus ECU Communications
- ► Windows-Based Software
- Multilingual Capability
- ▶ Remote Communications to RDP-110 Remote Annunciator
- ▶ 16 Programmable Contact Inputs
- ▶ Up to 15 Contact Outputs (7 standard)
- ▶ UL Recognized, CSA Certified, CE Approved
- ► Event Recording
- ▶ IP 54 Front Panel Rating with Integrated Gasket
- ► NFPA 110 Level 1 Compatible

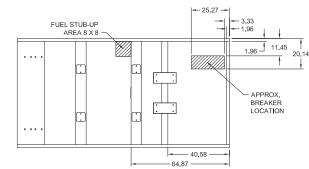


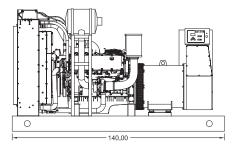
Weights / Dimensions / Sound Data

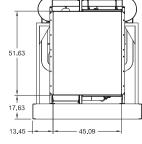
	L x W x H	Weight Ibs
OPU	140 x 72 x 81 in	9,725
Level 1	180 x 72 x 103 in	11,225
Level 2	180 x 72 x 103 in	11,300
Level 3	225 x 72 x 103 in	11,700

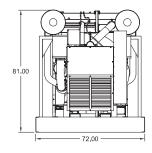
Please allow 6-12 inches for height of exhaust stack.

	No Load	Full Load
OPU	88 dBA	91 dBA
Level 1	85 dBA	87 dBA
Level 2	81 dBA	83 dBA
Level 3	72 dBA	75 dBA









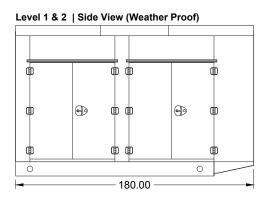
Drawings based on standard open power 480 volt standby generator. Lengths may vary with other voltages. Subject to change without notice. Sound data as measured at 23 feet (7 meters) in accordance with ISO 8528-10 at standby rating.

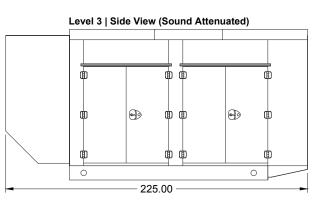
Diesel Product Line

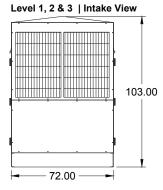
450 kWe / 415 kWe

BLUE ST R Power Systems Inc.

Enclosures



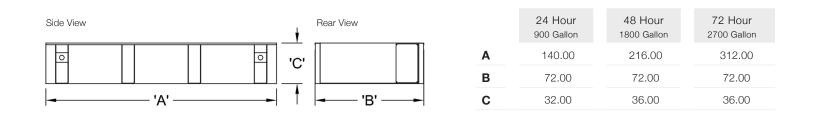




All enclosures are 150 MPH Wind Rated.

Level 2 & 3 enclosures include sound attenuation foam. Level 3 enclosure includes frontal sound & exhaust hood. *Enclosure height does not include exhaust stack.

Double Wall UL 142 Listed Fuel Tanks



All specification sheet dimensions are represented in inches.

All enclosures and fuel tanks are based on the standard standby unit configuration. Any deviation can change dimensions. Materials and specifications subject to change without notice.



Distributed By:

Blue Star Power Systems, Inc. 52146 Ember Road

Lake Crystal, Minnesota 56055 Phone + 1 507 726 2508 bluestarps.com quote.bluestarps.com sales@bluestarps.com