

480-600 Volt

TD2000-01

60 Hz / 1800 RPM

2000 kWe / 1850 kWe

Standby / Prime

Ratings

	208V	240V	480 V	600 V
Phase	3	3	3	3
PF	0.8	0.8	0.8	0.8
Hz	60	60	60	60
Generator Model	CF	CF	744RSL4054	744RLS4292
Connection	4 LEAD WYE	4 LEAD DELTA	4 LEAD WYE	4 LEAD WYE
Standby				
kWe	2000	2000	2000	2000
AMPS	6948	6021	3011	2408
Temp Rise	130°C / 27°C	130°C / 27°C	130°C / 27°C	130°C / 27°C
Prime [Only Available For M	lobile Applications]			
kWe	1850	1850	1850	1850
AMPS	6426	5570	2785	2228
Temp Rise	105°C / 40°C	105°C / 40°C	105°C / 40°C	105°C / 40°C

Standard Equipment

Engine

- ▶ Radiator Cooled Unit Mounted (50°C)
- ▶ Blower Fan & Fan Drive
- ▶ Starter & Alternator
- ▶ Oil Pump & Filter
- ▶ Oil Drain Extension w/Valve
- ▶ Governor Electronic Isochronous
- ▶ 24V Battery System & Cables
- ▶ SAE Flywheel & Housing
- ▶ Air Cleaner (Dry Single Stage)
- ▶ Flexible Fuel Connectors
- ▶ EPA Certified Tier 2

Generator

- ▶ Brushless Single Bearing
- ▶ Automatic Voltage Regulator
- ▶ ± .25% Voltage Regulation
- ▶ 4 Pole, Rotating Field
- ▶ 130°C Standby Temperature Rise
- ▶ 105°C Standby Temperature Rise
- ▶ 100% of Rated Load One Step
- ▶ 5% Maximum Harmonic Content
- NEMA MG 1, IEEE and ANSI standards compliance for temperature rise

Additional

- ▶ Microprocessor Based Digital Control
- ▶ Base Structural Steel
- ▶ Main Line Circuit Breaker Mounted & Wired
- ► Critical Grade Silencer (Loose)
- ▶ Flexible Exhaust Connectors
- ▶ Battery Charger 24V 5 Amp
- ► Jacket Water Heater 20°F 1-8000W 240V w/Isolation Valves
- ▶ Vibration Isolation Mounts (Pad Type)
- ▶ Radiator Duct Flange (OPU Only)
- ▶ Single Source Supplier
- ▶ 2YR / 2000HR Standby Warranty
- ▶ 1YR / 1500HR Prime Warranty
- ▶ Standard Colors White / Tan / Gray

TD2000-01 1

2000 kWe / 1850 kWe



Application Data

Engine			
Manufacturer:	MTU	Displacement - Cu. In. (lit):	4656 (76.3)
Model Standby (Prime):	16V4000G43	Bore - in. (cm) x Stroke - in. (cm):	6.69 (17.0) x 8.27 (17.0)
Type:	4-Cycle	Compression Ratio:	16.4:1
Aspiration:	Turbo Charged, Intercooled	Rated RPM:	1800
Cylinder Arrangement:	16 Cylinder Vee	Max HP Stby (kWm):	3,058 (2,281)

Exhaust System	Standby	Prime
Gas Temp. (Stack): °F (°C)	896 (480)	815 (435)
Gas Volume at Stack Temp: CFM (m³/min)	16,113 (456)	15,053 (426)
Maximum Allowable Exhaust Restriction: in. H2O (kPa)	34.1 (8.53)	34.1 (8.53)
Cooling System		
Ambient Capacity of Radiator: °F (°C)	122 (50.0)	122 (50.0)
Maximum Allowable Static Pressure on Rad. Exhaust: in. H20 (kPa)	0.5 (0.12)	0.5 (0.12)
Water Pump Flow Rate: Gpm (lit/min)	357 (1,351)	357 (1,351)
Heat Rejection to Coolant: BTUM (kW)	48,000 (840)	42,286 (740)
Intercooler Pump Flow Rate: Gpm (lit/min)	154 (583)	154 (583)
Heat Rejection to Intercooler: BTUM (kW)	34,857 (610)	29,714 (520)
Heat Radiated to Ambient: BTUM (kW)	11,953 (209)	11,057 (193)
Air Requirements		
Aspirating: CFM (m³/min)	6,360 (180)	6,360 (180)
Air Flow Required for Rad. Cooled Unit: CFM (m³/min)	112,820 (3,193)	112,820 (3,193)
Air Flow Required for Heat Exchanger/Rem. Rad. CFM (m³/min)	Consult Factory For Remote Co	poled Applications
Fuel Consumption		
At 100% of Power Rating: gal/hr (lit/hr)	150 (568)	131 (496)
At 75% of Power Rating: gal/hr (lit/hr)	115 (435)	103 (388)
At 50% of Power Rating: gal/hr (lit/hr)	80.4 304)	71.2 (269)
Fluids Capacity		
Total Oil System: gal (lit)	79.3 (300)	79.3 (300)
Engine Jacket Water Capacity: gal (lit)	46.2 (175)	46.2 (175)
System Coolant Capacity: gal (lit)	174 (659)	174 (659)

Deration Factors

Rated power available at ambient temperatures to 50°C. Derate 3% per 1640 ft (500 m) above 4265 ft (1000 m). Consult factory for site conditions above these parameters.

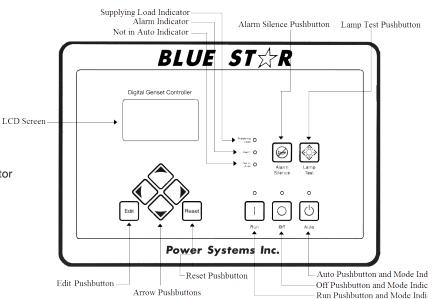
2000 kWe / 1850 kWe



DGC-2020 Control Panel

Standard Features

- ▶ Digital Metering
- ▶ Engine Parameters
- ▶ Generator Protection Functions
- ▶ Engine Protection
- ▶ CAN Bus ECU Communications
- ▶ Windows-Based Software
- ▶ Multilingual Capability
- ▶ Remote Communications to RDP-110 Remote Annunciator
- ▶ 16 Programmable Contact Inputs
- ▶ Up to 15 Contact Outputs (7 standard)
- ▶ UL Recognized, CSA Certified, CE Approved
- ▶ Event Recording
- ▶ IP 54 Front Panel Rating with Integrated Gasket
- ▶ NFPA 110 Level 1 Compatible



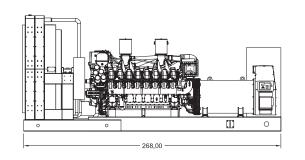
Weights / Dimensions / Sound Data

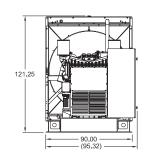
	LxWxH	Weight lbs
OPU	268 x 90 x 121 in	37800
Level 1	285 x 110 x 145 in	43600
Level 2	N/A	N/A
Level 3	CF	CF

Height measured from bottom of base to exhaust stack.

92.50 FUEL STUB-UP AREA 12 X 12	36.00 30.81 13.50 4 APPROX. BREAKER LOCATION 37.75	91.50
		3.79 - 82.34

	No Load	Full Load
OPU	92 dBA	96 dBA
Level 1	91 dBA	95 dBA
Level 2	N/A	N/A
Level 3	CF	CF





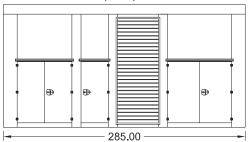
Drawings based on standard open power 480 volt standby generator. Lengths may vary with other voltages. Subject to change without notice. Sound data as measured at 23 feet (7 meters) in accordance with ISO 8528-10 at standby rating.

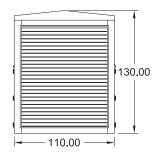
2000 kWe / 1850 kWe



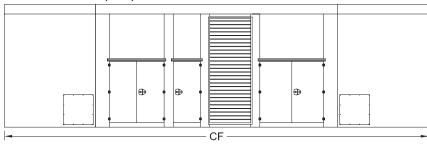
Optional Enclosures and Fuel Tanks

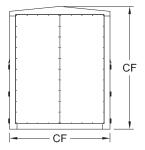
Level 1 Enclosure (WPE)





Level 3 Enclosure (SAE)







^{***}Enclosure height does not include unit base or exhaust stack.

	12 Hour (1800 Gallon)		24 Hour (3	24 Hour (3600 Gallon)			48 Hour (7200 Gallon)		
	A	В	С	A	В	С	Α	В	С
OPU	285.00	110.00	20.00	285.00	110.00	36.00	528.00	110.00	36.00
Level 1	285.00	110.00	20.00	285.00	110.00	36.00	528.00	110.00	36.00
Level 2	N/A	N/A	N/A	N/A	N/A	N/A	N/A	N/A	N/A
Level 3	CF	CF	CF	CF	CF	CF	CF	CF	CF

^{*}All specification sheet dimensions are represented in inches.

Materials and specifications subject to change without notice.



American Owned

Blue Star Power Systems, Inc.

52146 Ember Rd, Lake Crystal, MN 56055 Phone + 1 507 726 2508 www.bluestarps.com

^{*}Level 1 enclosures are 100 MPH Wind Rated as standard (up to 150 MPH available).

^{**}Level 2 & 3 enclosures are 150 MPH Wind Rated as standard.

^{**}All enclosures and fuel tanks are based on the standard standby unit configuration. Any deviation can change dimensions.

^{***}Level 1 enclosure not UL listed.