

## Gaseous Product Line

### 208-600 Volt

### PS125-01

### 60 Hz / 1800 RPM

Standby

### 110 kWe

## Ratings

	240V	208V	240V	480V	600V
Phase	1	3	3	3	3
PF	1.0	0.8	0.8	0.8	0.8
Hz	60	60	60	60	60
Generator Model	431CSL6204	363CSL1607	363CSL1607	363CSL1607	363PSL1658
Connection	12 LEAD ZIG-ZAG	12 LEAD WYE	12 LEAD DELTA	12 LEAD WYE	4 LEAD WYE
Standby					
kWe Nat (LP)	110 (105)	110 (105)	110 (105)	110 (105)	110 (105)
AMPS Nat (LP)	458 (438)	382 (365)	331 (316)	165 (158)	132 (126)
Temp Rise	105°C / 40°C	105°C / 40°C	105°C / 40°C	105°C / 40°C	105°C / 40°C

## Standard Equipment

### Engine

- Radiator Cooled Unit Mounted (50°C)
- Blower Fan & Fan Drive
- Starter & Alternator
- ► Oil Pump & Filter
- Oil Drain Extension w/Valve
- Governor Electronic Isochronous
- ▶ 12V Battery System & Cables
- Air Cleaner (Dry Single Stage)
- Flexible Fuel Connector
- EPA Certified

### Listing Certifications

- ▶ UL 2200 Listed
- ► cUL Listed
- ► CSA Certified
- ▶ Seismic Certified to IBC 2012

### Generator

- ► Brushless Single Bearing
- ► Automatic Voltage Regulator
- ▶ ± 1% Voltage Regulation
- ► 4 Pole, Rotating Field
- ▶ 105°C Standby Temperature Rise
- ▶ 100% of Rated Load One Step
- ► 5% Maximum Harmonic Content
- ► NEMA MG 1, IEEE and ANSI Standards Compliance for Temperature Rise

### Additional

- Microprocessor Based Digital Control
- ► Interface Connection Box
- Control Panel Mounted in NEMA 12 Enclosure
- Base Formed Steel
- ▶ Main Line Circuit Breaker Mounted & Wired
- Catalyst / Silencer Mounted
- Battery Charger 12V 6 Amp
- ► Jacket Water Heater -20°F 1500W 120V w/Isolation Valves
- Vibration Isolation Mounts
- Radiator Duct Flange (OPU Only)
- Single Source Supplier
- 2YR / 2000HR Standby Warranty
- Standard Colors White / Tan / Gray

### 110 kWe

# BLUE ST R Power Systems Inc.

## Application Data

Engine			
Manufacturer:	Power Solutions International	Displacement - Cu. In. (lit):	537 (8.80)
Model:	8.8LT	Bore - in. (cm) x Stroke - in. (cm):	4.35 (11.0) x 4.50 (11.4)
Туре:	4-Cycle	Compression Ratio:	10.1 : 1
Aspiration:	Turbo Charged	Rated RPM:	1800
Cylinder Arrangement:	8 Cylinder Vee	Max HP Stby (kWm):	198 (148)
Exhaust System			Standby
Gas Temp. (Stack): °F (°C)			1,200 (649)
Gas Volume at Stack Temp: CFN	1 (m³/min)		750 (21.2)
Maximum Allowable Exhaust Res	striction: in. H2O (kPa)		40.8 (10.2)
Cooling System			
Ambient Capacity of Radiator: °F	= (°C)		122 (50.0)
Maximum Allowable Static Press	ure on Rad. Exhaust: in. H₂O (kPa)		0.50 (0.12)
Water Pump Flow Rate: GPM (lit	/min)		33.0 (125)
Heat Rejection to Coolant: BTUM	Л (KW)		4,180 (73.2)
Heat Rejection to CAC: BTUM (k	:W)		N/A
Heat Radiated to Ambient: BTUN	Л (kW)		2,312 (40.5)
Air Requirements			
Aspirating: CFM (m³/min)			244 (6.90)
Air Flow Required for Rad. Cooled Unit: CFM (m³/min)			10,800 (306)
Air Flow Required for Heat Exchanger/Rem. Rad. CFM (m³/min)		Consult Factory F	or Remote Cooled Applications
Fuel Consumption		Natural Gas	LP
At 100% of Power Rating: ft3/hr	(m3/hr)	1,511 (42.8)	605 (17.1)
At 75% of Power Rating: ft3/hr (m3/hr)		1,202 (34.0)	481 (13.6)
At 50% of Power Rating: ft3/hr (m3/hr)		891 (24.9)	356 (10.1)
Fuel Inlet Size: NPT			1.50"
Fuel Pressure Required: in. H20 (kPa)			7.00 (1.75) - 11.0 (2.75)
Fluids Capacity			
Total Oil System: gal (lit)			2.40 (9.00)
Engine Jacket Water Capacity: g	al (lit)		3.50 (13.2)
System Coolant Capacity: gal (lit)	)		7.40 (28.0)

All calculations based on natural gas fuel.

Deration Factors: Temperature: Derate 3% per 10°F (5°C) above 77°F (25°C) air inlet temperature. | Altitude: Derate 3% per 1,000 ft (305 m) above 1,200 ft (366 m). Weather Proof or Sound Attenuated Enclosure: Derate 5% if a an Enclosure is applied.

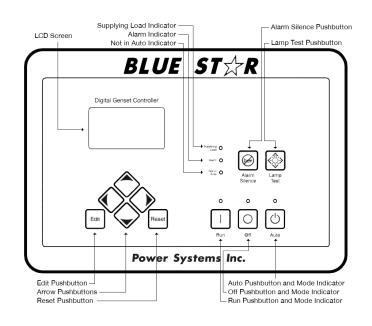
# Gaseous Product Line

# BLUE ST R Power Systems Inc.

## DGC-2020 Control Panel

### Standard Features

- Digital Metering
- ► Engine Parameters
- ► Generator Protection Functions
- ► Engine Protection
- ► CAN Bus ECU Communications
- ► Windows-Based Software
- Multilingual Capability
- ▶ Remote Communications to RDP-110 Remote Annunciator
- ▶ 16 Programmable Contact Inputs
- ▶ Up to 15 Contact Outputs (7 standard)
- ▶ UL Recognized, CSA Certified, CE Approved
- ► Event Recording
- ▶ IP 54 Front Panel Rating with Integrated Gasket
- ► NFPA 110 Level 1 Compatible

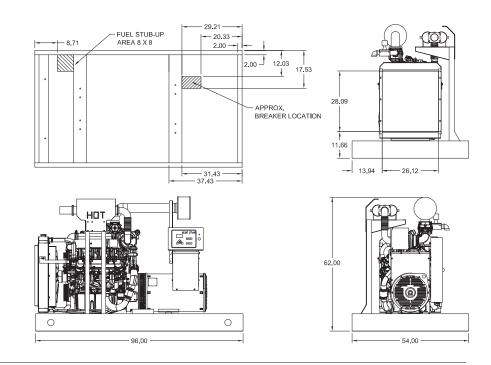


## Weights / Dimensions / Sound Data

	L x W x H	Weight lbs
OPU	96 x 54 x 62 in	2,650
Level 1	112 x 54 x 80 in	3,500
Level 2	112 x 54 x 80 in	3,550
Level 3	152 x 54 x 80 in	3,800

Please allow 6-12 inches for height of exhaust stack.

	No Load	Full Load
OPU	81 dBA	83 dBA
Level 1	75 dBA	77 dBA
Level 2	71 dBA	73 dBA
Level 3	67 dBA	69 dBA

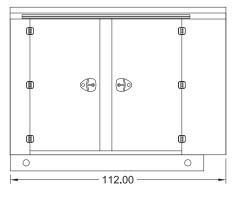


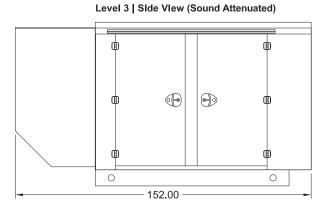
Drawings based on standard open power 480 volt standby generator. Lengths may vary with other voltages. Subject to change without notice. Sound data as measured at 23 feet (7 meters) in accordance with ISO 8528-10 at standby rating.

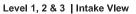


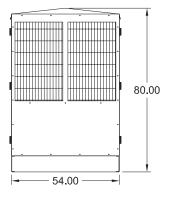
## Enclosures

### Level 1 & 2 | Side View (Weather Proof)









All enclosures are 150 MPH Wind Rated. Level 2 & 3 enclosures include sound attenuation foam.

Level 3 enclosure includes frontal sound & exhaust hood. \*Enclosure height does not include exhaust stack.

All specification sheet dimensions are represented in inches. Materials and specifications subject to change without notice.

Distributed By:

American Owned



### Blue Star Power Systems, Inc.

52146 Ember Road Lake Crystal, Minnesota 56055 Phone + 1 507 726 2508 bluestarps.com quote.bluestarps.com sales@bluestarps.com